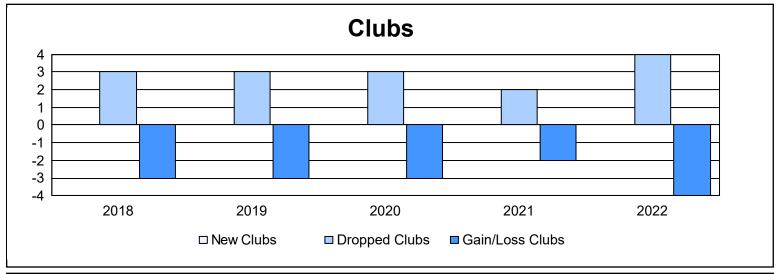
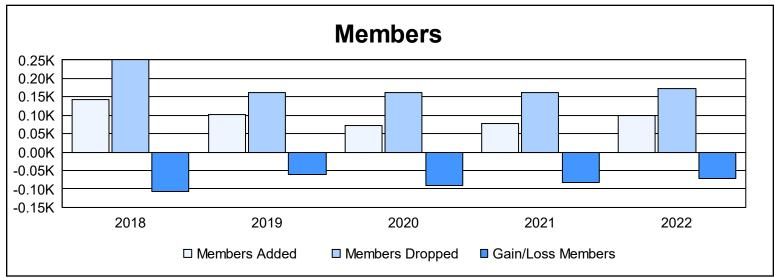
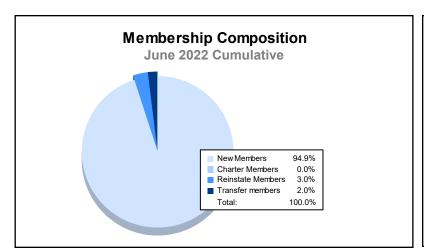
District 30 S

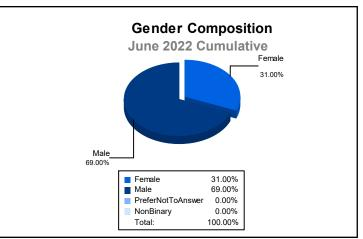
As of June 2022 Cumulative

Year	New Clubs	Dropped Clubs	Gain/ Loss Clubs	New Members	Charter Members	Reinstate Members	Transfer Members	Total Member Added	Total Members Dropped	Gain/ Loss Members
2017-2018	0	3	-3	130	5	4	3	142	250	-108
2018-2019	0	3	-3	68	8	23	2	101	162	-61
2019-2020	0	3	-3	58	1	10	2	71	162	-91
2020-2021	0	2	-2	42	1	33	2	78	161	-83
2021-2022	0	4	-4	94	0	3	2	99	172	-73
Average	0	3	-3	78	3	15	2	98	181	-83









MBR0065 Page 2 of 2 3/8/2023 9:27:56AM